



Social Justice Social, Health Equity and Community Action

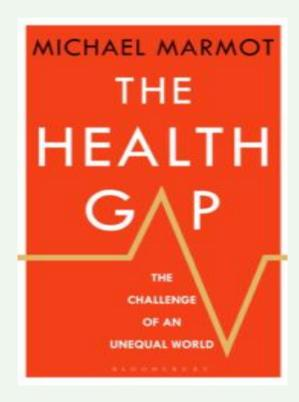
Professor Sir Michael Marmot
@MichaelMarmot
www.instituteofhealthequity.org

Trieste Healthy Cities
June 2018





Why treat people and send them back to the conditions that made them sick?







Michael Marmot

La salute disuguale
















Follow

Crosswords of the @LaRepubblica_it magazine.

146 down: "British physician, founder of social epidemiology". Wow!

@MichaelMarmot







个平等な世界への挑戦 大学ルマーモット

THE HEALTH GAP

THE CHALLENGE OF AN UNEQUAL WORLD

MICHAEL MARMOT

栗林寛幸

HIDONINI KIIDIBAVASH

野田浩夫

翻訳者代表


2017年~2018年世界医師会長就任予定

田本医師会長 横倉義武氏推薦!

世界に誇る国民皆保険の我が国でも健康格差の拡大が懸念されている。病気を治すという 「医療」の枠に留まらず、何が問題なのか、何をするべきなのかについて考え、行動する上で、 本書は極めて示唆に富んでいる。本書が医師や他の医療従事者、政策関係者、そして、 できるだけ多くの一般の人に読まれることを願う。(「推薦のことば」より抜粋)

補論:近藤克則(千葉大学予防医学センター教授)解説:後藤玲子(一橋大学経済研究所教授)









My recent diary. Social determinants, health equity and:

- Internal Medicine
- Cardiology
- Respiratory Disease
- Mental illness
- Obstetrics
- Cancer
- Surgery

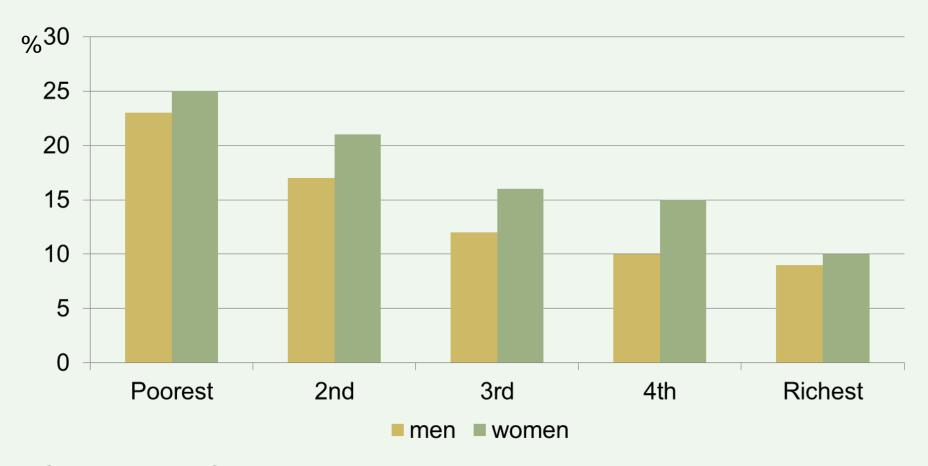
- Paediatrics
- · Child develop.
- Urban renewal
- Violence
- Inclusion health
- Health Psych.
- Primary care
- Pharmacy

- Psychosomatic Medicine
- Violence and crime
- Vegetables
- Honour in the ancient world
-
- Oh, and PH





Proportion of people aged 16 – 64 assessed as at risk of mental illness by income quintile: England

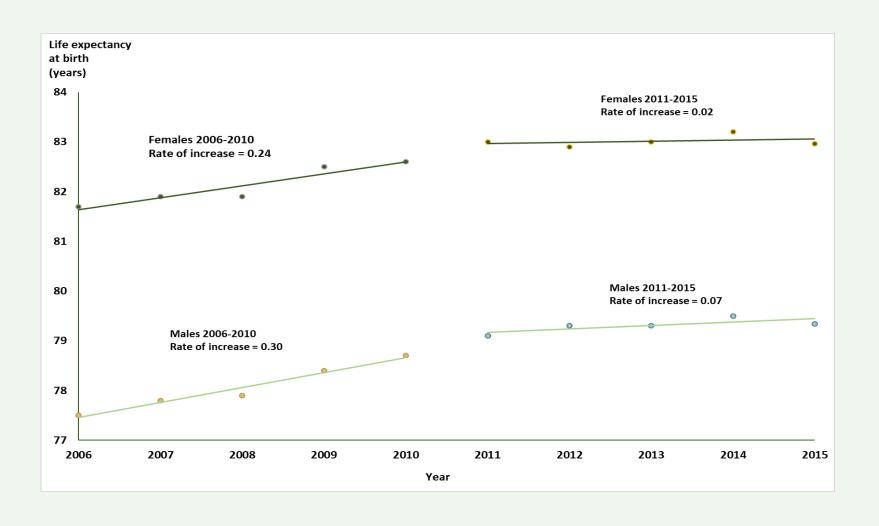


Source: Health Survey for England, DH; the data is the average over 2008 and 2009; England; updated Mar 2011





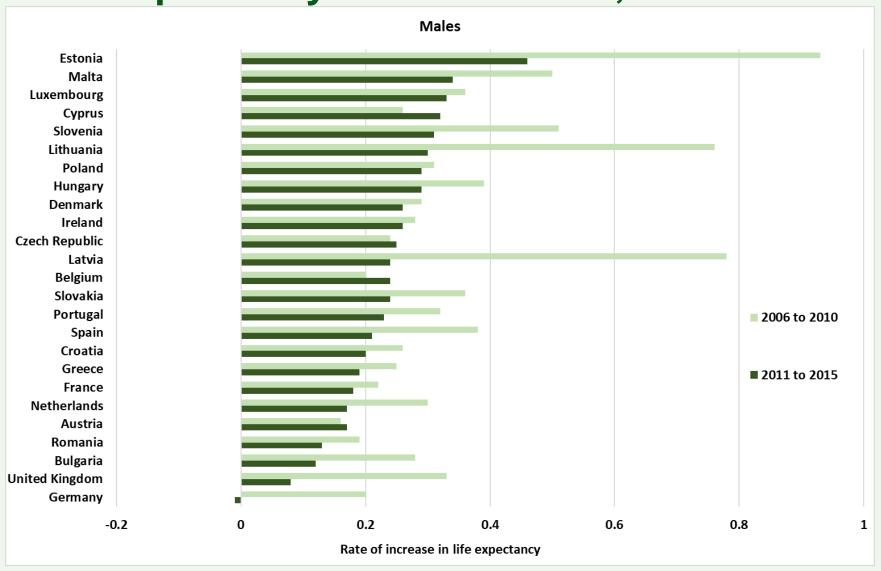
Life expectancy England 2006-2015







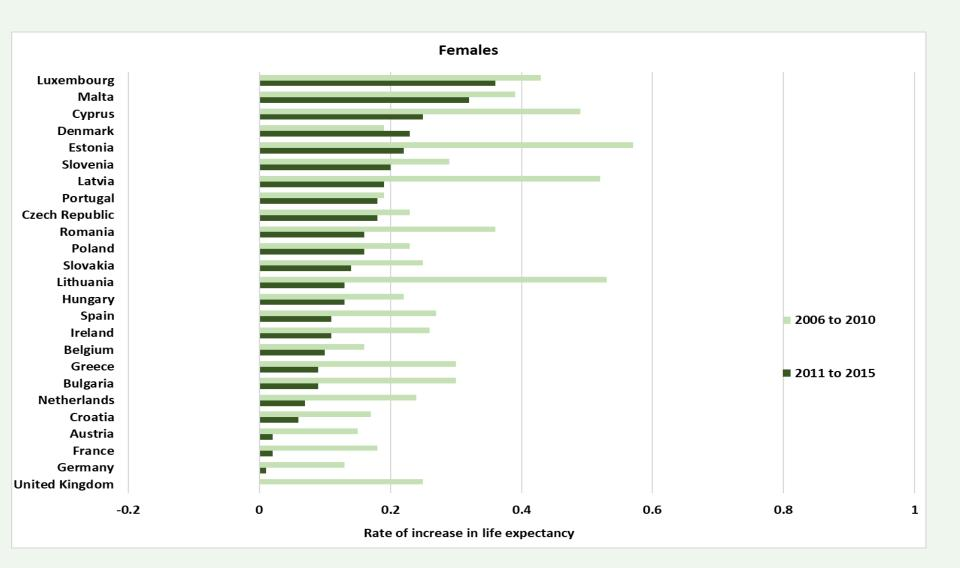
Life Expectancy increase 2006-, 2011-2015







Life expectancy increase 2006-, 2011-2015







Can strategies to reduce health inequalities work?

New Labour did have a strategy

Any evidence?





Trends in life expectancy gap between most deprived areas and the average





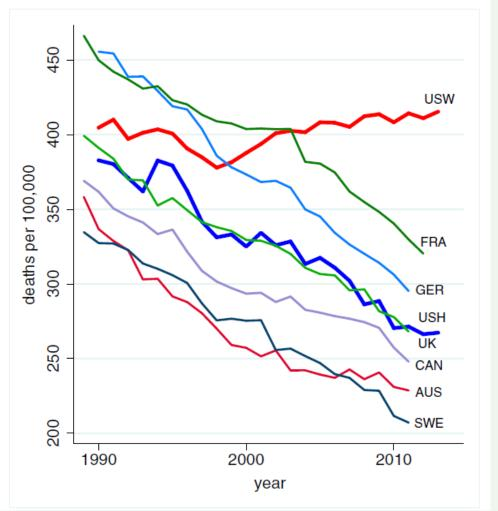


Does the USA represent the future?





Alf-cause mortality, ages 45–54 for US White non-Hispanics, US Hispanics and 6 comparison countries



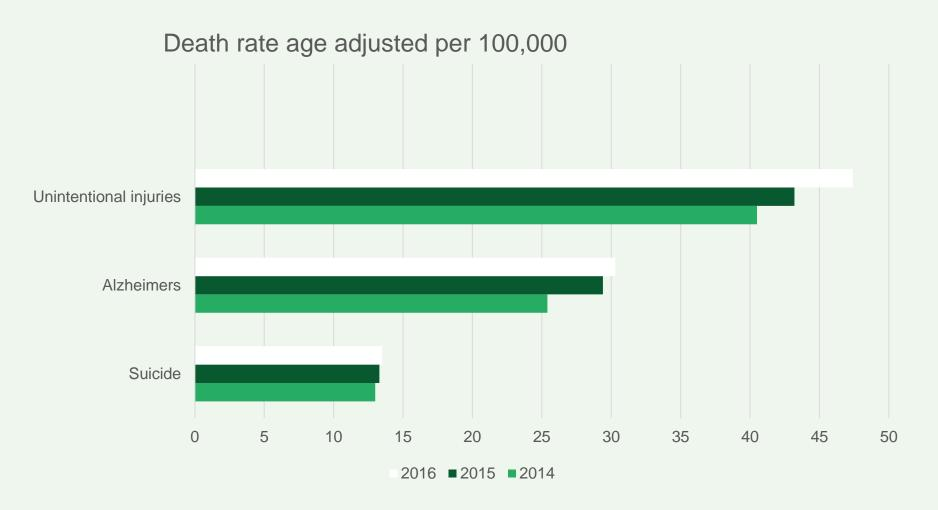
US White non-Hispanics (USW),
US Hispanics (USH),
France (FRA),
Germany (GER),
United Kingdom (UK),
Canada (CAN),
Australia (AUS),
Sweden (SWE).

Case & Deaton, PNAS, 2015





US Life expectancy declined 2 years in a row

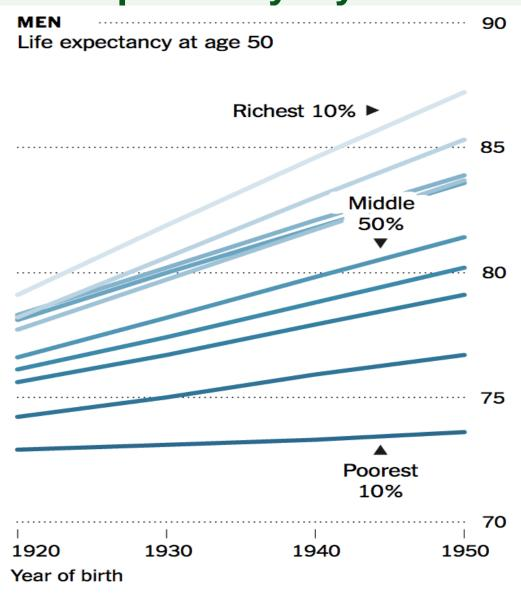


Unintentional injuries include accidental drug overdose 63,600 deaths last year





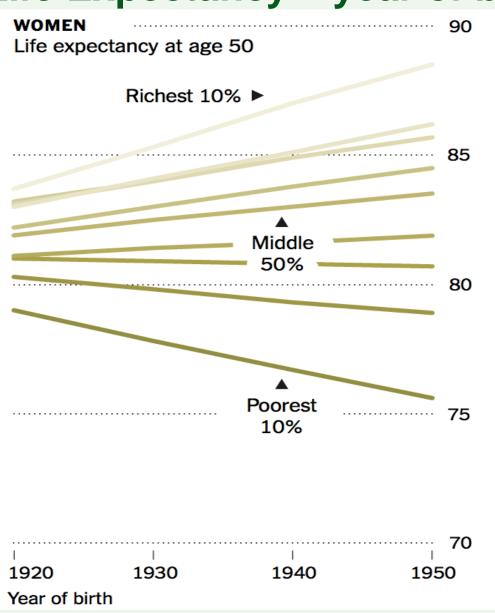
US Life Expectancy – year of birth







US Life Expectancy – year of birth

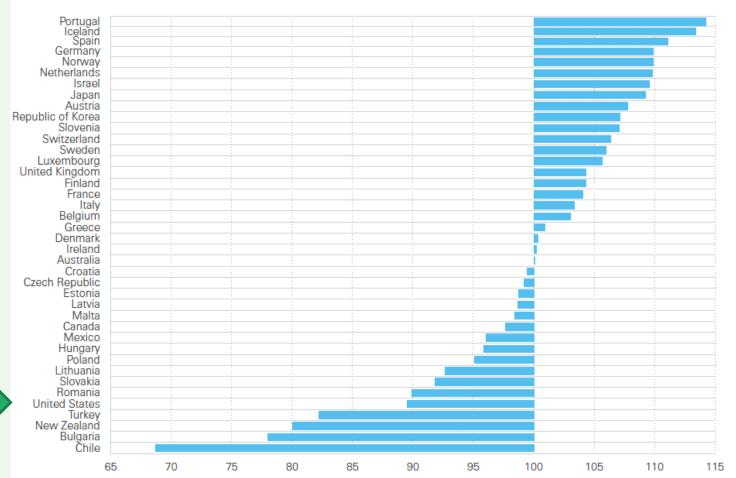






neonatal mortality, suicide 0-19, mental health 11-15, drunkenness 11-15, fertility 15-19

Average country performance across five indicators: neonatal mortality (< 4 weeks of age), suicide rates (0–19 years), mental health symptoms (11–15 years), drunkenness (11–15 years) and teenage fertility rates (15–19 years)







The mind is gateway by which social determinants affect ill-health.

- Mental illness and well-being.
- Psychosocial pathways to physical illness
 - -Behaviours
 - Stress pathways

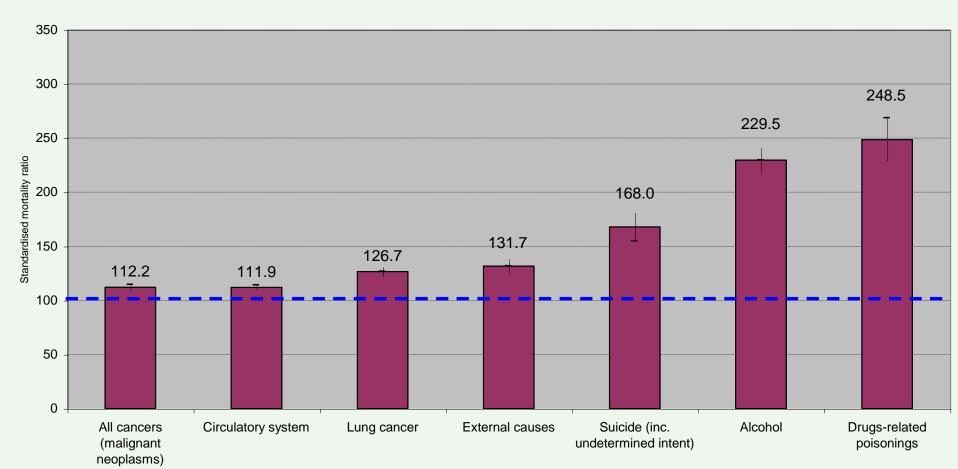




SMRs by cause, all ages: Glasgow relative to Liverpool & Manchester

All ages, both sexes: cause-specific standardised mortality ratios 2003-07, Glasgow relative to Liverpool & Manchester, standardised by age, sex and deprivation decile

Calculated from various sources



Source: Walsh D, Bendel N., Jones R, Hanlon P. It's not 'just deprivation': why do equally deprived UK cities experience different health outcomes? Public Health, 2010





Health improvement in difficult times

- A major element of the excess risk of premature death seen in Scotland is psychosocially determined
- Study evidence of low sense of control, self efficacy and self esteem in population in these areas

H. Burns, CMO Scotland



Material, psychosocial, political empowerment

Creating the conditions for people to have control of their lives

Commission on Social Determinants of Health ENAL REPORT I EXECUTIVE SUMMARY

World Health

Closing
the gap
in a
generation

Health equity through action on the social determinants of health



The CSDH – closing the gap in a generation 2005-2008



The Marmot Review – Fair Society Healthy Lives 2009/10





Fair Society, Healthy Lives: 6 Policy Objectives

- A. Give every child the best start in life
- B. Enable all children, young people and adults to maximise their capabilities and have control over their lives
- C. Create fair employment and good work for all
- D. Ensure healthy standard of living for all
- E. Create and develop healthy and sustainable places and communities
- F. Strengthen the role and impact of ill health prevention









Lifecourse

So we beat on, boats against the current, borne back ceaselessly into the past.

-F. Scott Fitzgerald, The Great Gatsby







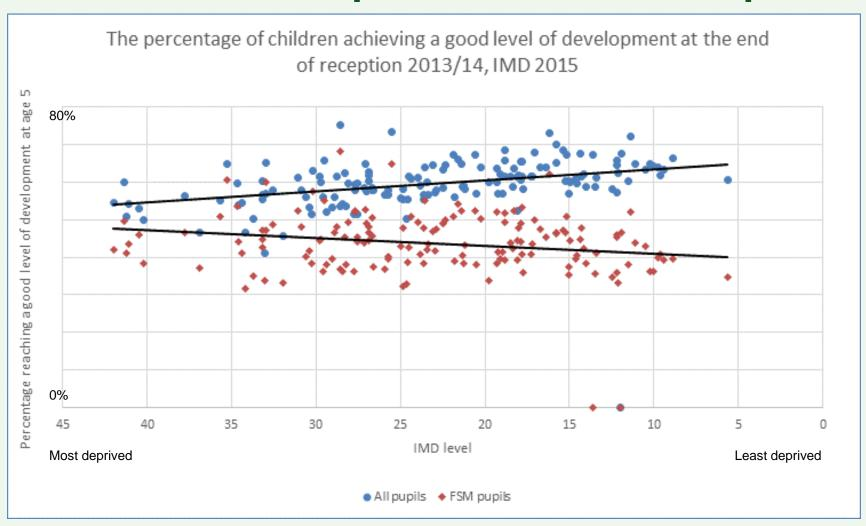
Give Every Child the Best Start







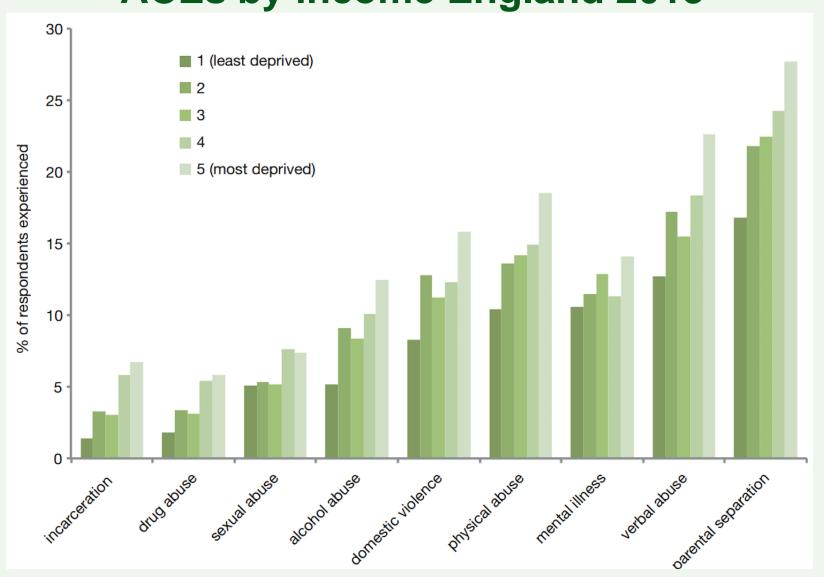
Level of development at end of reception







ACEs by income England 2013







Adverse Childhood Experiences: England

Preventing ACEs in future generations could reduce levels of:



Early sex (before age 16) by 33%



Heroin/crack use (lifetime) by 59%



Unintended teen pregnancy by 38%



Violence victimisation (past year) by 51%



Smoking (current) by 16%



Violence perpetration (past year) by 52%



Binge drinking (current) by 15%



Incarceration (lifetime) by 53%



Cannabis use (lifetime) by 33%

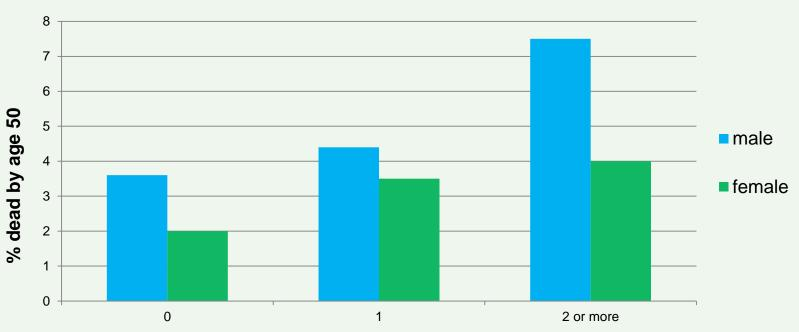


Poor diet (current; <2 fruit & veg portions daily) by 14%





All cause mortality <50 years by prevalence of ACEs



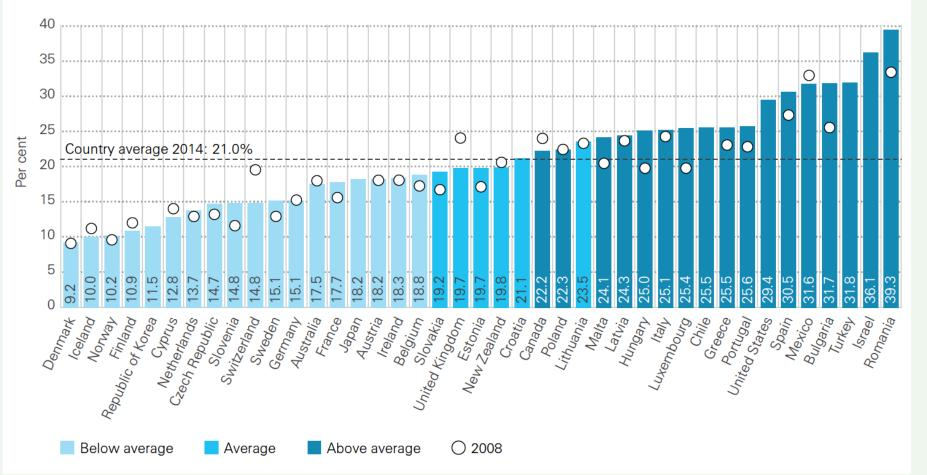




Child poverty (<60% median income)

Figure 1.1 An average of one in five children in rich countries lives in relative income poverty

Percentage of children aged 0–17 living in a household with income lower than 60 per cent of the median, 2014 and 2008



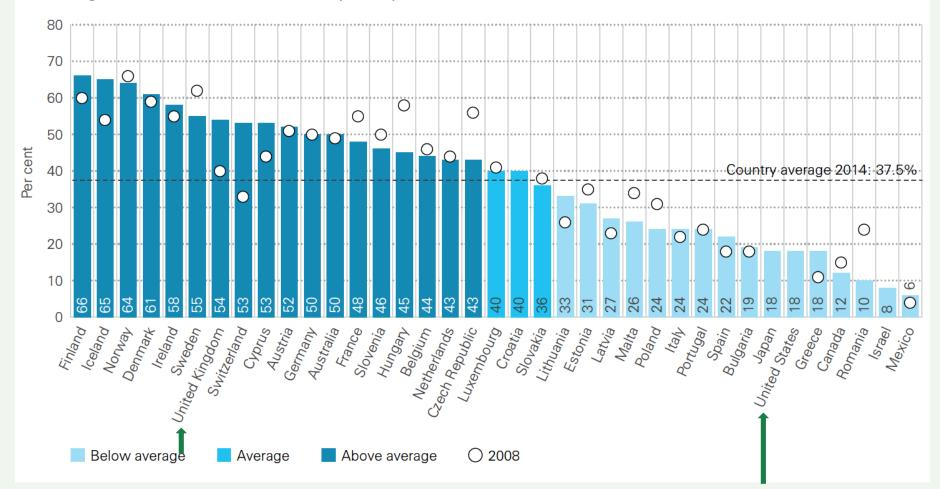




Reducing child poverty by social transfers



Percentage reduction in the rate of child poverty due to social transfers, 2014 and 2008







Ensure a healthy Standard of Living



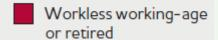




6.7 million of the 13 million people in poverty are in working households, UK 2011/12



Source: Households Below Average Income, DWP; the data is for the UK





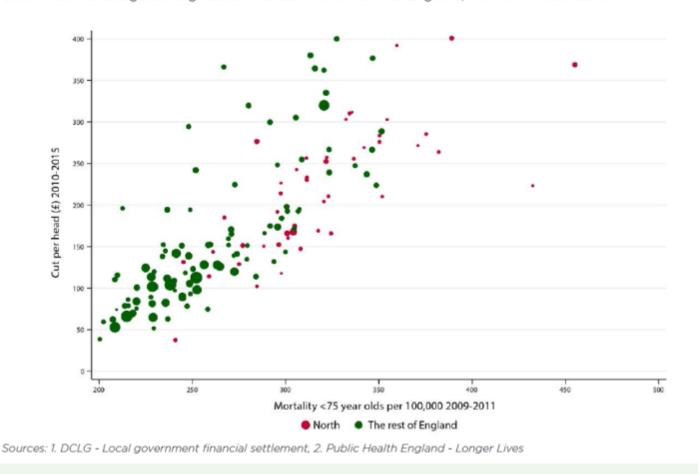




Council cuts per head and premature mortality

Figure 2: Council cuts per head correlated against premature mortality rates

Cuts in council budgets are greatest in areas in the North of England, with the worst health



Source: Due North report



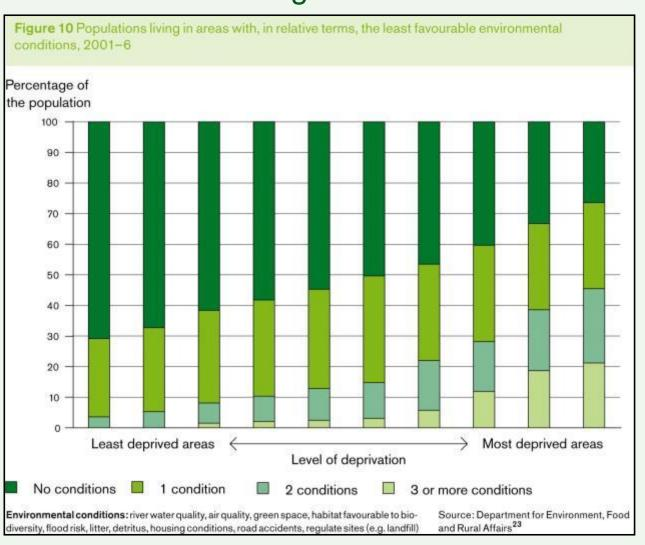


Characteristics of housing and neighbourhood matter for health





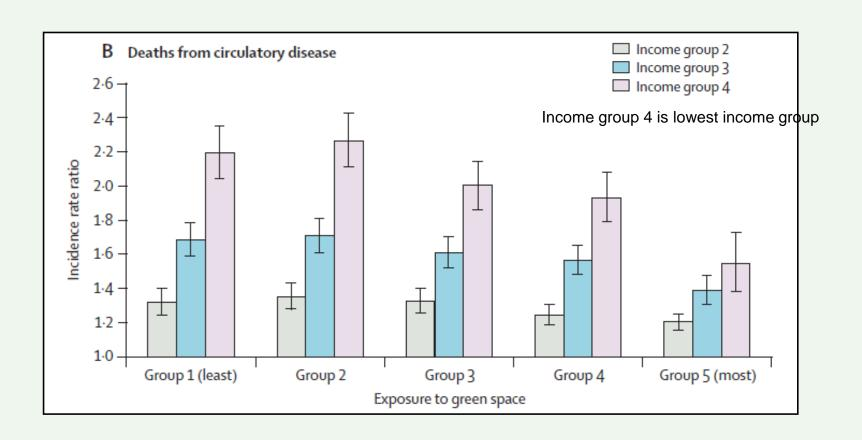
Living in areas with unfavourable environmental conditions in England







Health benefits of exposure to green space



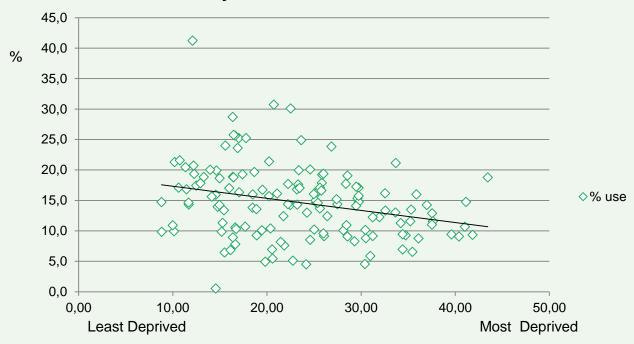
Source: Mitchell & Popham, Lancet 2008





Use of green space

Proportion of residents who visited the natural environment in the last 7 days for exercise or health reasons



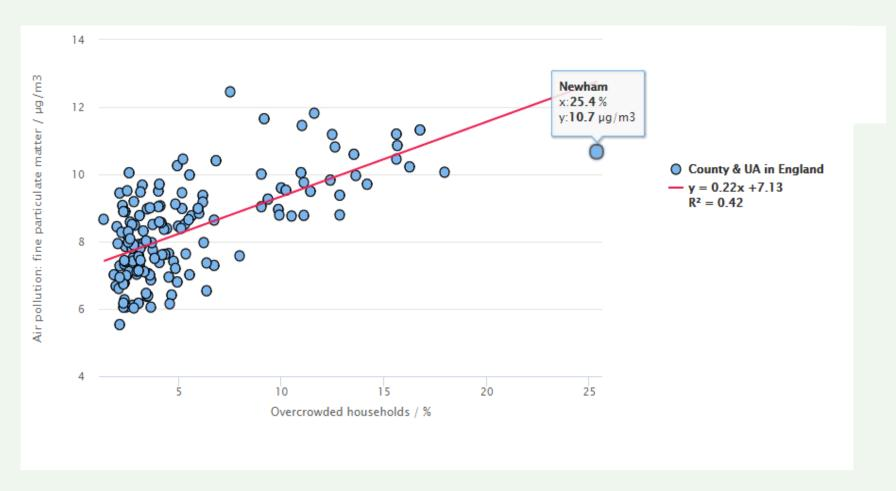
Monitor of Engagement with the Natural Environment, Natural Health England, September 2013

- In England, 15.3% had visited the natural environment from March 2012 to February 2013.
- Green space important for more deprived communities and has impact on CVD
- However lower usage in more deprived areas.





Air pollution & deprivation levels

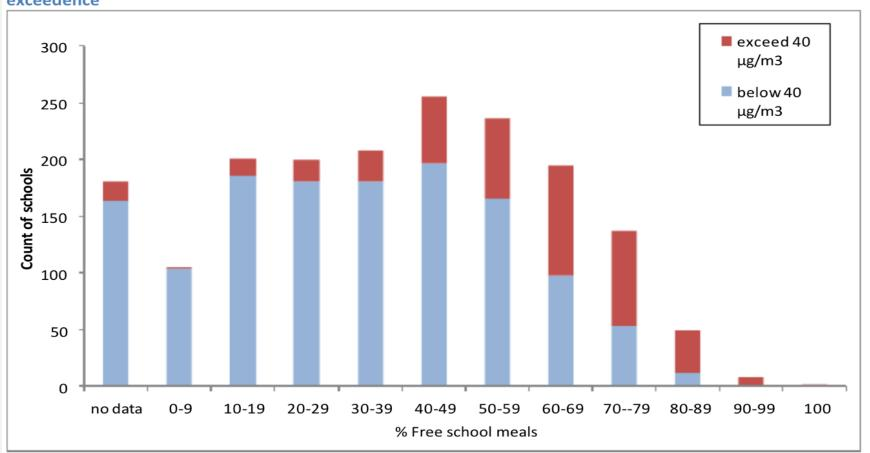






Deprivation air pollution and schools

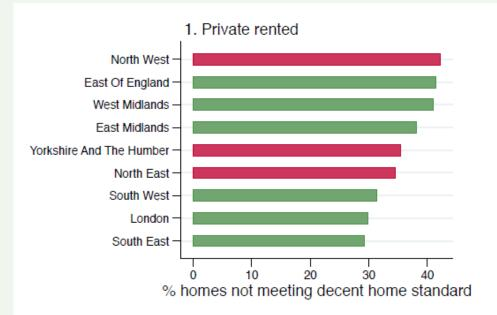
Figure E4 Count of schools grouped by the proportion of pupils eligible for Free School Meals and an NO₂ exceedence

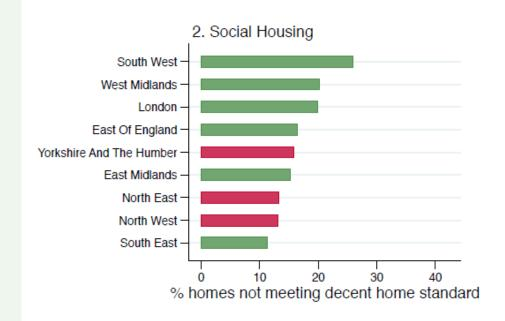






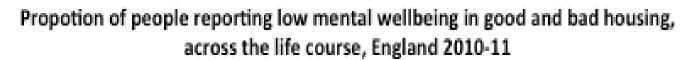
% homes not meeting decent homes standard, by region and tenure, 2012





Source: Due North Report





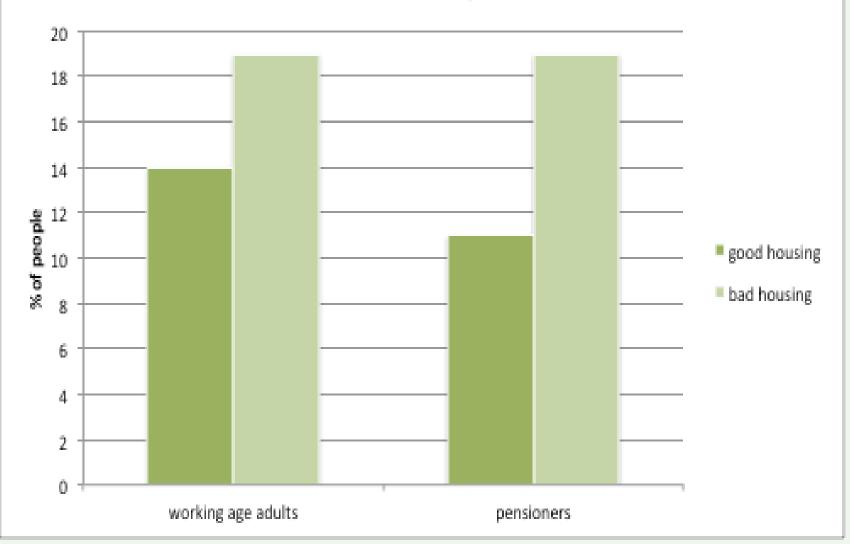
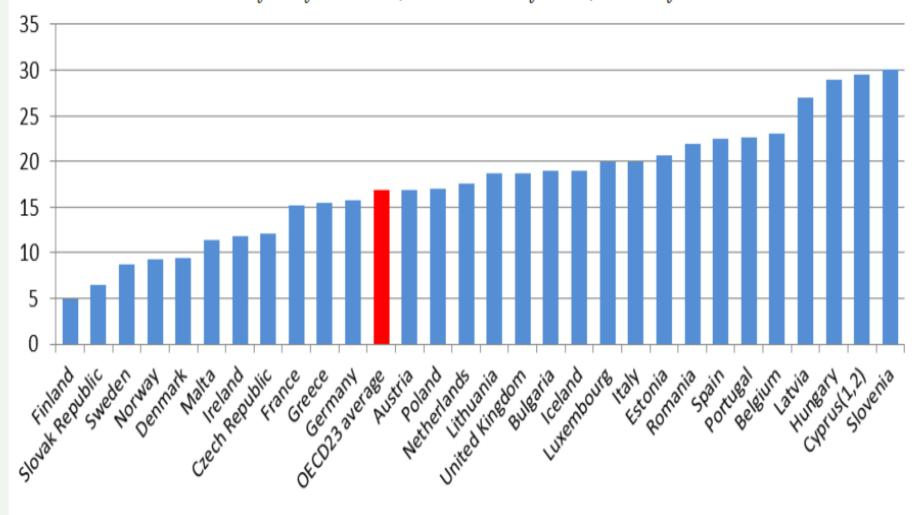






Chart SF1.5.B. Condition of household dwellings, 2011

Panel A. Proportion of children living in a household with one of: leaking roof, damp walls/floor/foundation, rot in window frames, door or floor

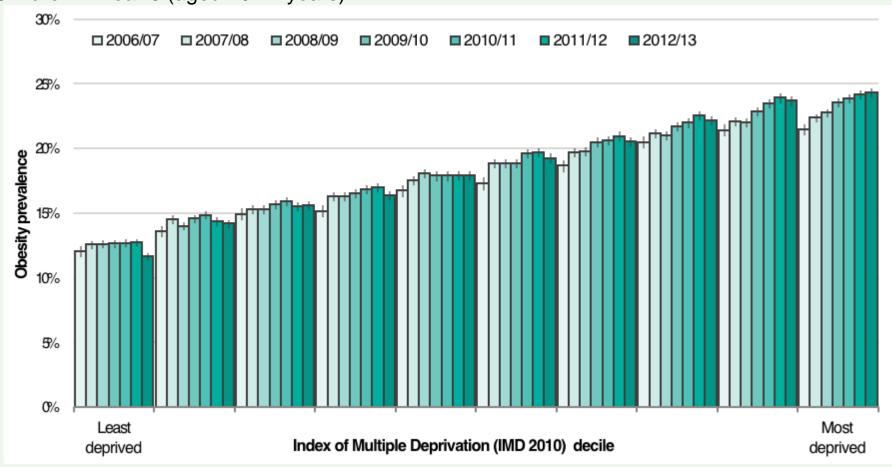


UCL Institute of Health Equity



Inequalities in childhood obesity are increasing in England: Obesity prevalence by deprivation decile 2006/7 to 2012/13

Children in Year 6 (aged 10-11 years)

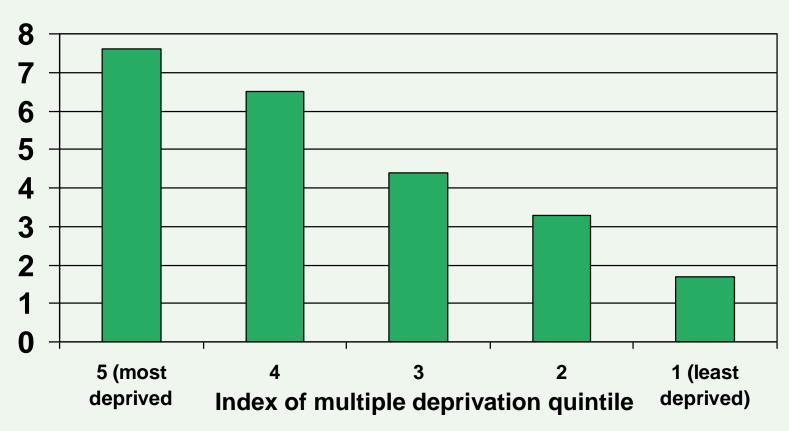


Child obesity: BMI ≥ 95th centile of the UK90 growth reference



areas: England and Scotland

■ Mean number of fast food outlets* per 100000 people

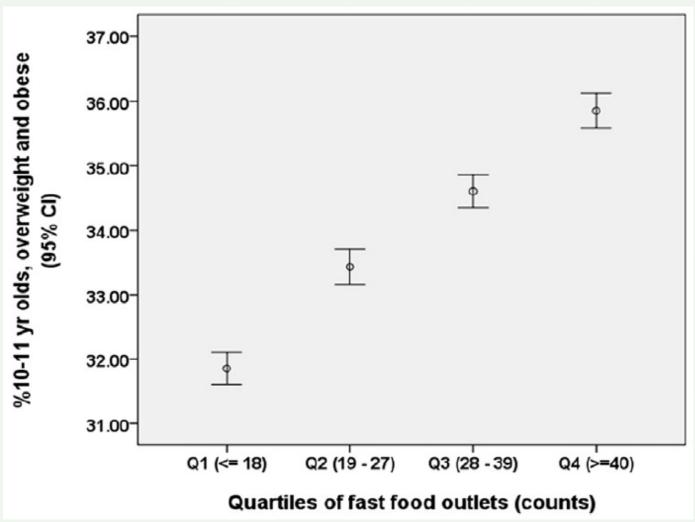


(*McDonald's, Burger King, KFC and Pizza Hut)





Availability of Fast food outlets and childhood overweight and obesity







But Deprivation of Area has a strong relation to childhood obesity independent of availability of fast food outlets





Tax havens increase inequality

- 50% of wealth in tax havens belongs to top 0.01% of people in advanced economies
- That wealth is equivalent to 5% global GDP
- Tax avoidance on massive scale

Added to that is avoidance of tax by multinationals





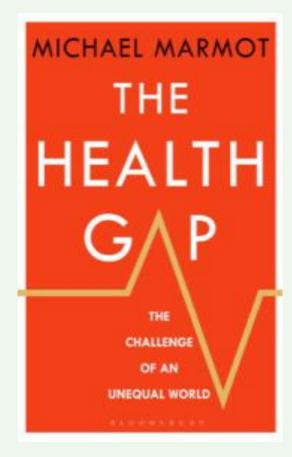
Multinationals' tax avoidance

- €600bn a year shifted to world's tax havens
- €350bn into European tax havens mainly profits from EU countries. Taxed at 0 to 5%
- Deprives the EU of a fifth of corporate tax revenue: €60bn a year
- For the UK €12.7bn a year
- Cf £350m a week is £18.2bn a year





What good does it do to treat people and send them back to the conditions that made them sick?







Report from the President

I spent the year as:

WMA President 2015-16





My two messages in a world of post-fact politics

Evidence-based policy

Spirit of social justice

Remember: We said that

"Social injustice is killing on a grand scale"





Mission for Presidency (and life)

Health Equity

through action on

Social Determinants of Health





LIFE EXPECTANCY AT BIRTH

| | MALE | FEMALE |
|-------------------|------|--------|
| INDIGENOUS | 69.1 | 73.7 |
| AUSTRALIAN* | | |
| NON INDIGENOUS | 79.7 | 83.1 |
| AUSTRALIAN* | | |











Tharawal Aboriginal Medical Service

At Tharawal A.M.S. we have;

G.P.s

Registrar Doctors

Students

Specialists









The popular
Belly Cast
Program

We also have a
Breast Feeding
Support
Program



What we do

Educational gatherings before pregnancy, during pregnancy and after birth of baby.

Pregnancy and Postnatal Care at clinic or at their home.

Care for women and baby after the delivery.

Ongoing support, education, and baby checks up to the youngest child is five.

Development of resources for families around parenting.





KEY PERFORMANCE INDICATORS

In 2014,100% of Souths Cares 'School to Work' Students achieved the HSC and moved into employment or further education.

Over4000 of direct community engagement by South Sydney Rabbitohs players annually.

Donations valued at over \$200,000 provided to the community in 2014/15 Financial Year.

















On-site Outreach Services

We provide key services for our clients and community that is in a safe and private environment on a weekly basis

This results in a speedier outcome

Legal Services

Department of Housing

Centrelink

Disability Support









Waranwarin

20 children graduated in 2015

60 children enrolled 2015







Family Support Program

The Deadly Homework Club

Parenting Programs in partnership with Brighter Futures


Community Kitchen held at Waranwarin Child and Family Centre

and more









Every family complete adult and child health checks link to speech, audiology, optometry and dental



Every family attends either;

Triple P parenting,

123 Magic


or grass roots parenting.







Weekly clinics held in our medical building



Drug & Alcohol

Education

Awareness

Support in rehabilitation





GOOD TUCKER ALL ROUND

FRUIT & VEGETABLE DELIVERY



The freshest seasonal fruit and vegetables delivered to your door every week

Our community members volunteer to pack the boxes ready for delivery

Working together with community and local businesses to ensure quality healthy produce is provided for our mob

















Bringing Them Home











Reaction to my discussion of economic inequalities

Welcome to Fantasy Lang